

2015 Black Rock City Census

Annual Report





Weighting the Census





What is the Census?

The Census is a collaborative research project that started in 2002.

Although the BRC Census is technically a survey and not a real census (where everyone in a population was sampled), we aspire to be a true census where everyone voluntarily participates.

Until that day, we will continue to provide the most complete picture possible of the highly diverse population of Black Rock City.



Method and Weighting Procedures

A research ethics committee (@ Denver University) approved the project. Respondent confidentiality is protected.

This is the 5th consecutive year when results were weighted to correct for nonresponse biases, making the results the most reliable estimates concerning the BRC population.

Unbiased reference: random sample of cars at the gate during ingress, asking nine sociodemographic questions of each sampled Burner who accepted.

The weighting procedure corrects biases due to self-selection in the after-event, online survey. (i.e., Burners who decided to fill out the Census might be different from those who chose not to fill it out).

Thus, the results were weighted according to this random sampling, improving the collective accuracy of the data.

These results are the most reliable estimates that we have of the Black Rock City population. The "real" population values could be slightly different from the presented values due to measurement error.

Confidence intervals were not included in the graphs. However, these confidence intervals are very small due to the sheer number of survey participants.

More precisely, the margin of error for most of the estimated proportions is roughly 1% or less, 19 times out of 20. In other words, you can safely estimate that the 95% confidence interval of most proportions presented herein equals more or less the stated value +/-1%.

For more results, visit us on the playa (near Center Camp) and follow the Census Lab's blog at <u>http://journal.burningman.org/census</u>



Variables Used to Weight the Census

Variables used to weight the 2015 Census:

- Day of arrival
- Gender
- Age
- Virgin Burner or not
- US Resident or not
- English as a first language or not
- US Party Affiliation (if eligible to vote in the US)
- Voting behavior

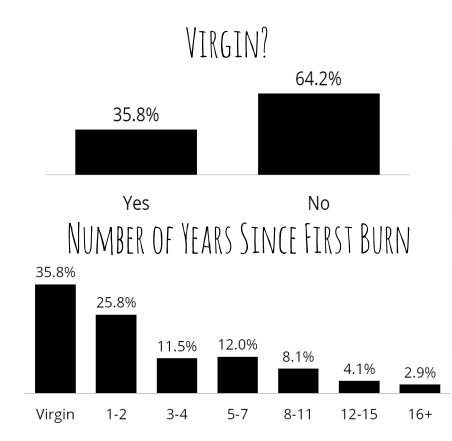




Sociodemographic Characteristics



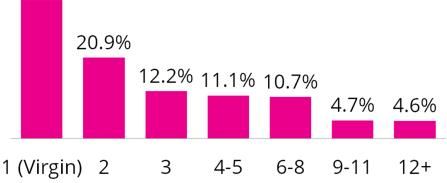
Prior Burning Man Experience



 $\hat{\nabla}$

NUMBER OF BURNS (INCLUDING 2015)

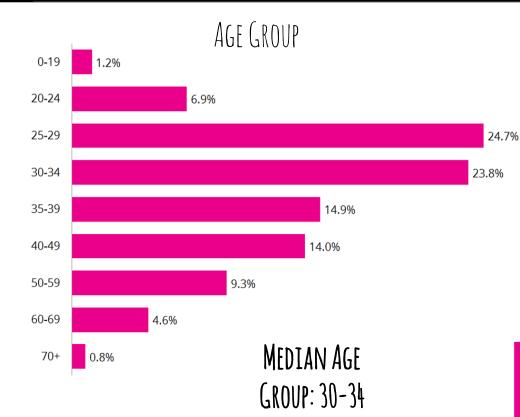
35.8%

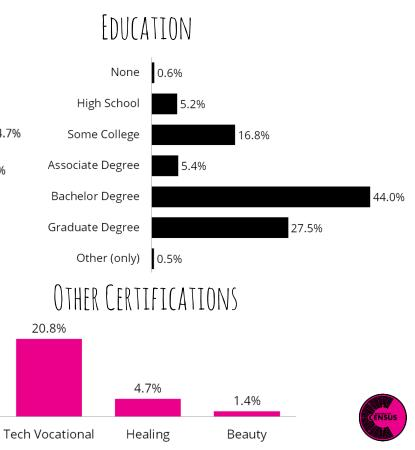




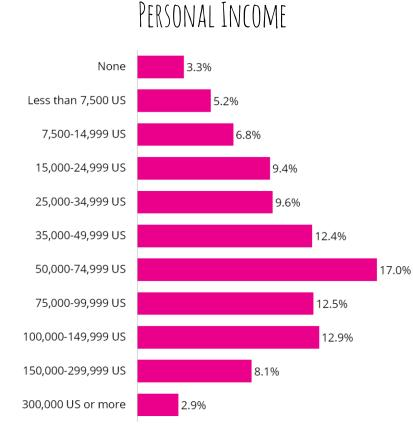
Age and Education

 $\langle \rangle$





Personal and Household Income



 $\hat{\nabla}$

HOUSEHOLD INCLUDES OTHERS? 62.7% 37.3% Yes No HOUSEHOLD INCOME None .4% Less than 7,500 US 2.1% 7,500-14,999 US 3.7% 15.000-24.999 US 5.1% 25,000-34,999 US 6.1% 35,000-49,999 US 9.1% 50,000-74,999 US 14.5% 75,000-99,999 US 14.1% 100,000-149,999 US 18.9% 150,000-299,999 US 17.9% 300,000 US or more 7.3%

)

Sex and Gender

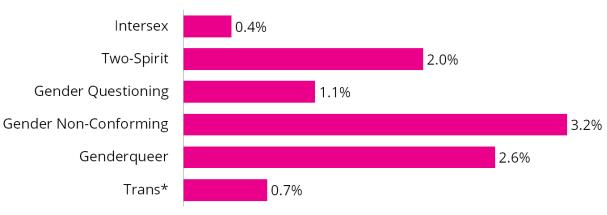
CURRENT GENDER

2.0% 39.5% 58.5%

■ Male ■ Female

Fluid

DO YOU CONSIDER YOURSELF TO BE... (RESPONDENTS CHECKED ALL THAT APPLIED)

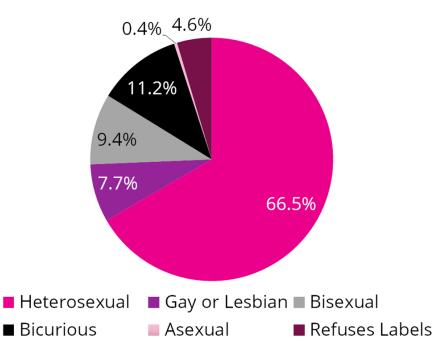


* Trans*person (e.g., transgender, transsexual)

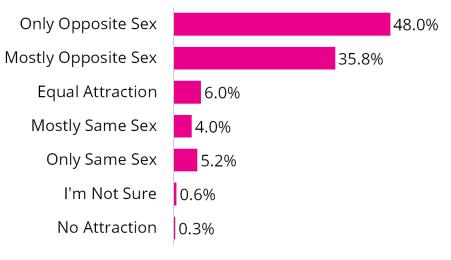


Sexual Orientation and Attraction

Sexual Orientation

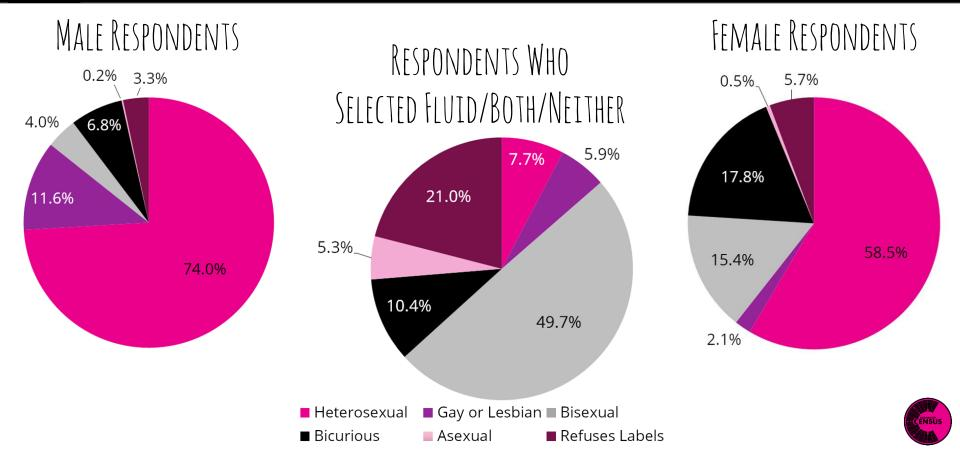


WHAT BEST DESCRIBES YOUR FEELINGS OF SEXUAL ATTRACTION?



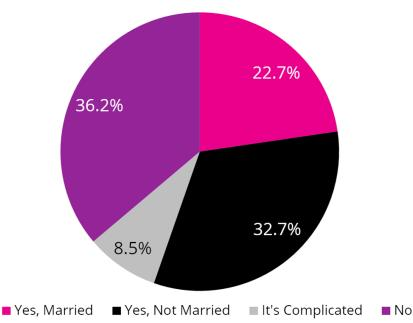


Sexual Orientation by Gender

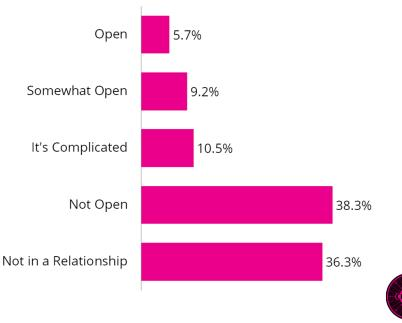


Relationship or Marital Status

IN THE DEFAULT WORLD, DO YOU SHARE YOUR LIFE WITH A PARTNER?

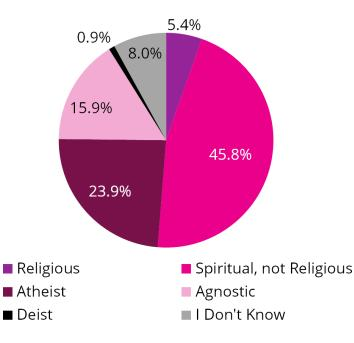


Would You Describe Your Relationship as an Open Relationship?



Religion and Spirituality

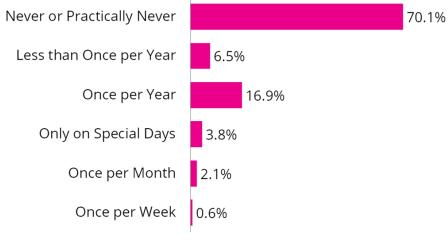
SELF-DESCRIBED SPIRITUALITY



DO YOU BELONG TO A RELIGION OR RELIGIOUS DENOMINATION? 71.3% 28.8% No Yes IF "YES"... 7.1% 6.6% 4.0% 3.2% 2.3% 1.8% 1.6% 1.2% 0.5% 0.5% catholic lewish other) Hindu Other protestant Buddhist safatian pagan Muslim ENSUS

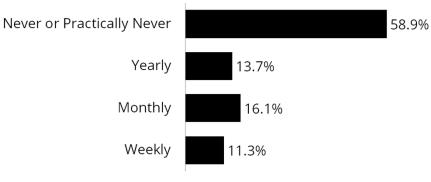
Religion and Spirituality

HOW OFTEN DO YOU ATTEND RELIGIOUS SERVICES OR PRACTICE GROUP RITUALS*?



*Apart from weddings and funerals

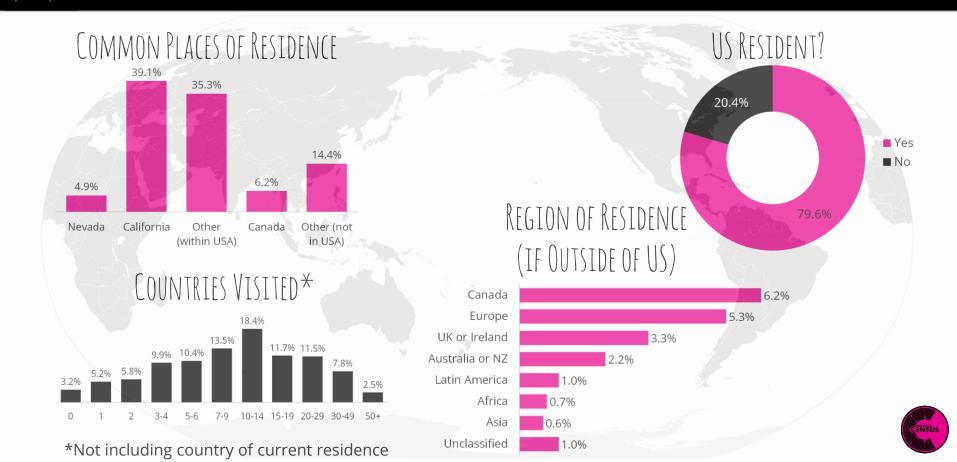
HOW OFTEN DO YOU ENGAGE IN PRACTICES* FOR SPIRITUAL OR RELIGIOUS PURPOSES?



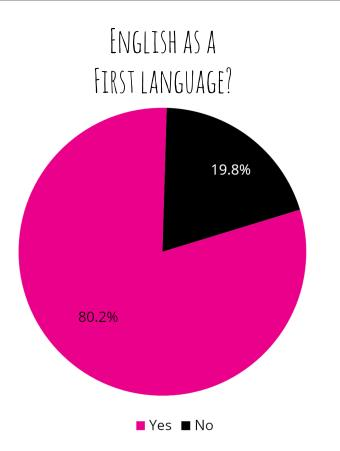
*Such as prayer, meditation, or contemplation



Current Place of Residence

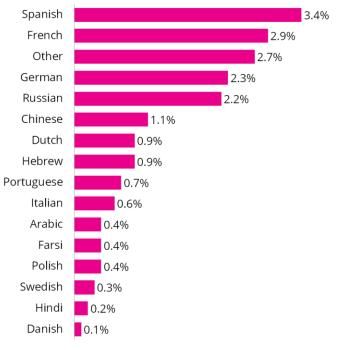


First Language Learned



 $\langle \hat{\nabla} \rangle$

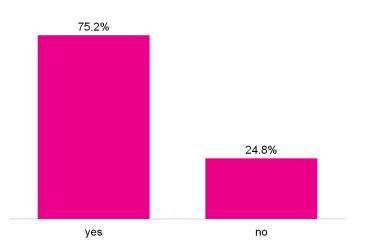
FIRST LANGUAGE (IF NOT ENGLISH)





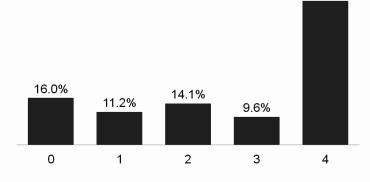
Election Participation

ELIGIBLE TO VOTE IN THE UNITED STATES?



HOW MANY FEDERAL ELECTIONS HAVE YOU VOTED IN SINCE 2008?

49.1%

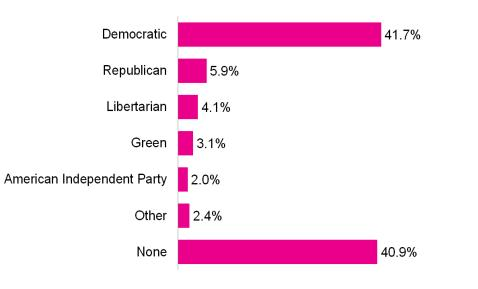




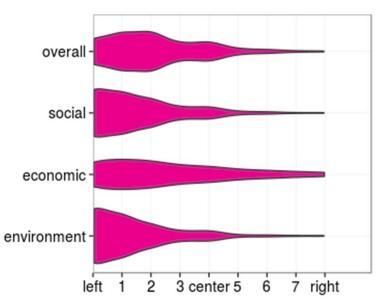
Political Spectrum in BRC

POLITICAL PARTY

 $\langle \hat{\nabla} \rangle$



LIBERAL/CONSERVATIVE LEANINGS







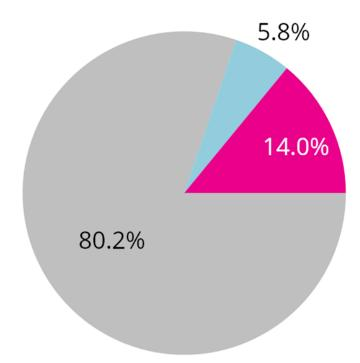
Ethnoracial Characteristics



Ethnoracial Composition

ETHNORACIAL DIVERSITY IN BRC IN 2015

Which category best describes your ethnoracial background? Respondents checked one or more boxes that applied.



White/Caucasian (non-Hispanic)

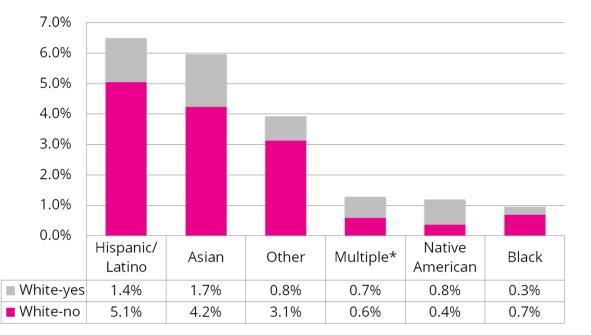
 White/Caucasian plus Asian, Black, Hispanic/Latino, Native American and/or Other

 Asian, Black, Hispanic/Latino, Native American and/or Other



Ethnoracial Composition

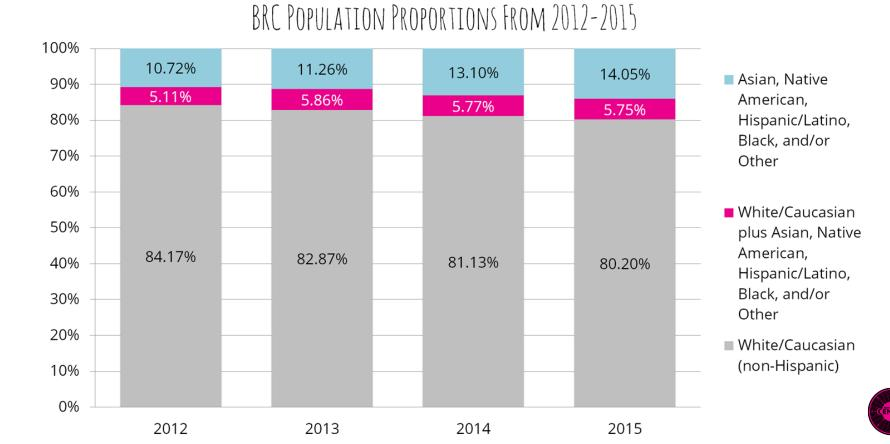
PROPORTION OF HISPANIC/LATINO, ASIAN, NATIVE AMERICAN, AND BLACK RESPONDENTS



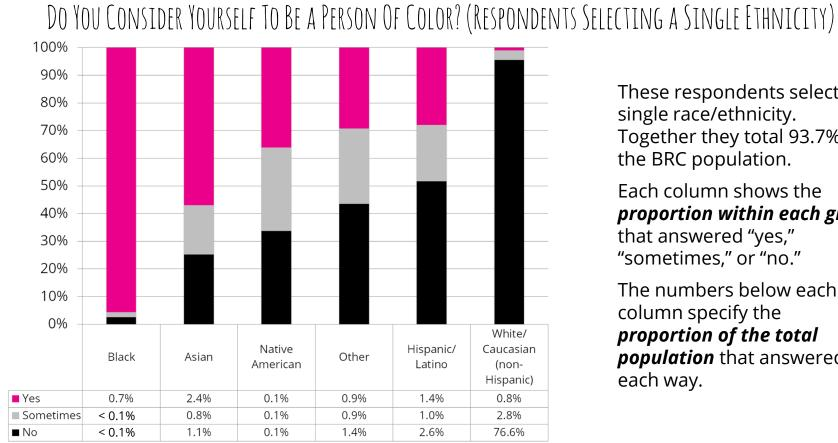
Each percentage point in this chart represents approximately 700 BRC citizens.

"White-yes" refers to respondents who selected White/Caucasian (non-Hispanic) in addition to another category. "Multiple*" refers to respondents who selected two or more categories other than White/Caucasian.

Population Trends



Self-Identity as a Person of Color



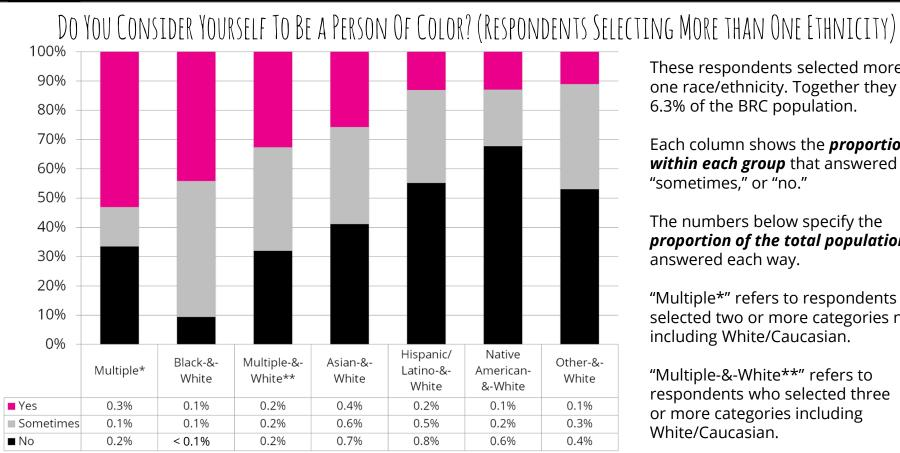
These respondents selected a single race/ethnicity. Together they total 93.7% of the BRC population.

Each column shows the proportion within each group that answered "yes," "sometimes," or "no."

The numbers below each column specify the proportion of the total *population* that answered each way.



Self-Identity as a Person of Color



These respondents selected more than one race/ethnicity. Together they total 6.3% of the BRC population.

Each column shows the **proportion** within each group that answered "yes," "sometimes," or "no."

The numbers below specify the proportion of the total population that answered each way.

"Multiple*" refers to respondents who selected two or more categories not including White/Caucasian.

"Multiple-&-White**" refers to respondents who selected three or more categories including White/Caucasian.



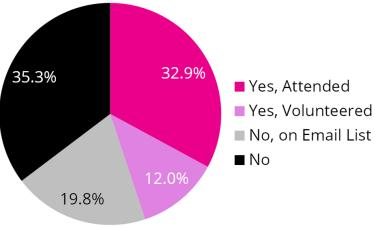


Burning Man-Related Variables

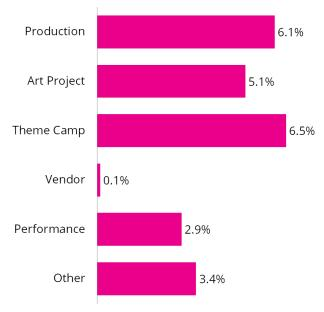


Regional Involvement

ATTENDED ANY REGIONAL EVENTS/MIXERS/GATHERINGS?



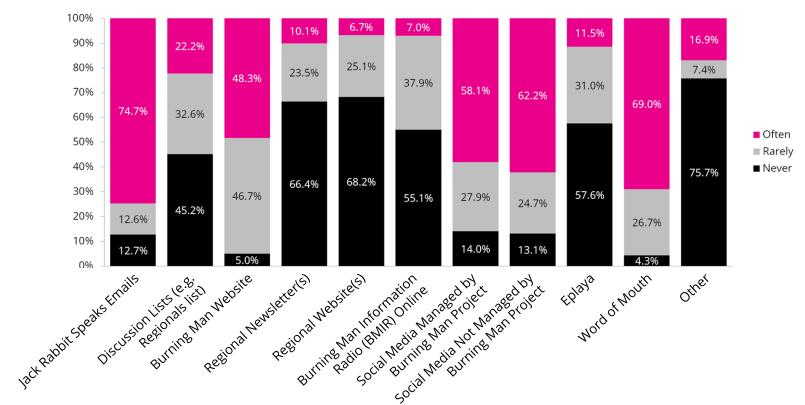
INVOLVEMENT IN REGIONAL EVENT(S)





Event Information

 $\langle \hat{\nabla} \rangle$



ENSUS

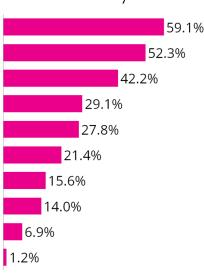
HOW OFTEN DO YOU USE THE FOLLOWING INFORMATION SOURCES?

)

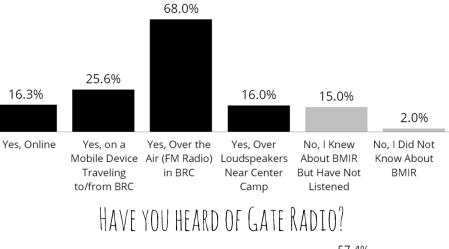
Event Information

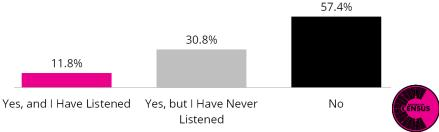
MOST VALUABLE TYPES OF INFORMATION COMING FROM BURNING MAN (RESPONDENTS SELECTED UP TO 3)

BRC Events Photos/Videos About BRC BRC Event Preparation Information Stories About Burners Around the World Burning Man Regional Events Volunteer Opportunities San Francisco Events Events Around the Country/World Information About Affiliated Non-Profits Other 1.2



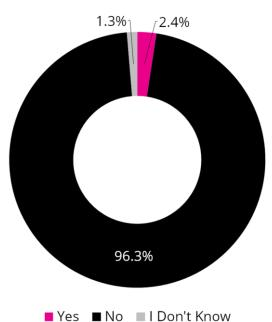
HAVE YOU LISTENED TO BMIR THIS YEAR?



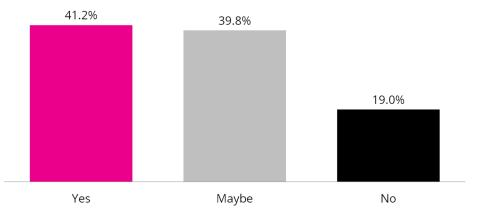


Global Leadership Conference

HAVE YOU EVER PARTICIPATED IN THE BURNING MAN GLC?



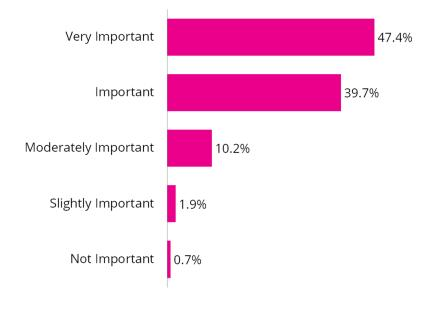
IF BURNING MAN HOSTED A GLC FOR THE PUBLIC, WOULD YOU BE INTERESTED IN PARTICIPATING?



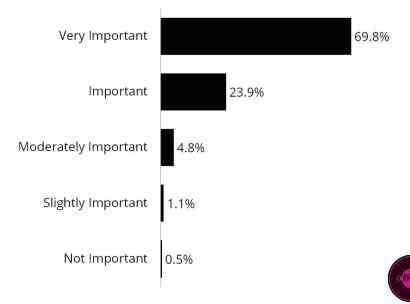


The Ten Principles

HOW IMPORTANT ARE THE TEN PRINCIPLES TO YOU?

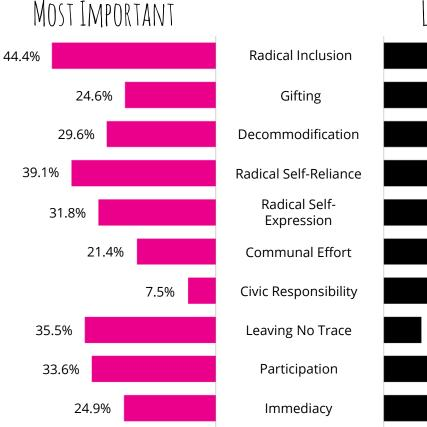


HOW ESSENTIAL ARE THE TEN PRINCIPLES TO CREATING AN AUTHENTIC BURNING MAN EXPERIENCE?

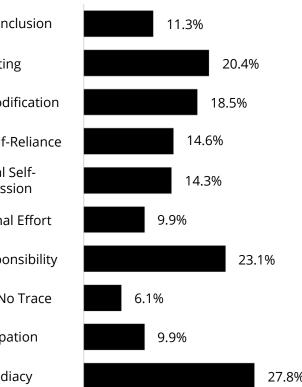


The Ten Principles

RESPONDENTS WERE ASKED ABOUT WHICH OF THE 10 PRINCIPLES WERE MOST AND LEAST IMPORTANT to THEM. RESPONDENTS SELECTED UP TO 3 PRINCIPLES AS MOST IMPORTANT, AND UP TO 3 PRINCIPLES AS LEAST IMPORTANT.

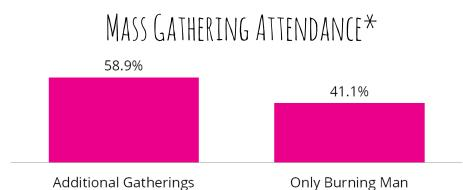


Least Important



)))

Other Multi-Day Events



*A "mass gathering" was defined as an event (e.g. festival, convention, fair, retreat, sporting event, religious gathering, etc.) in which more than 200 participants stay on site for at least 2 days, excluding Burning Man regional events.

**Respondents were also asked to identify up to four events, subcultures or communities in which they recognized the Burning Man culture or ethos.

Shared Ethos at Mass Gatherings **



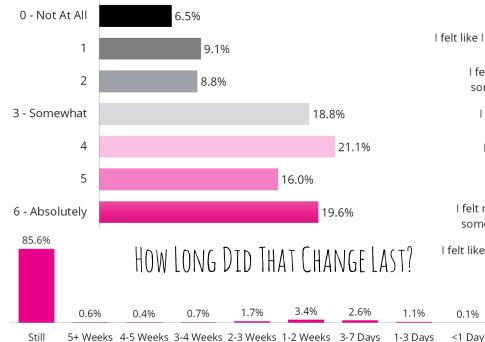


Life in Black Rock City



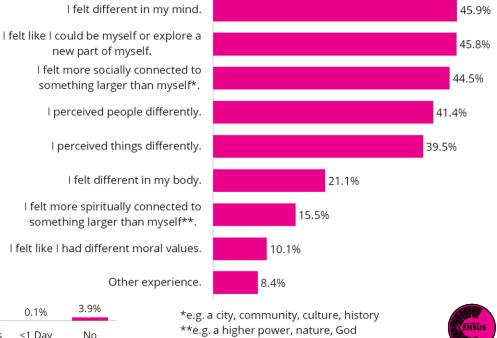
Transformative Experience

DID YOU HAVE A TRANSFORMATIVE Experience in BRC This Year?



Persisting

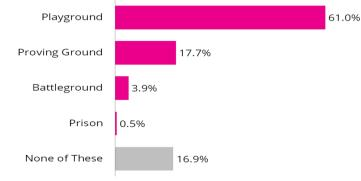
WHAT TYPE OF TRANSFORMATION DID YOU HAVE IN BRC THIS YEAR? (RESPONDENTS SELECTED ALL THAT APPLIED)



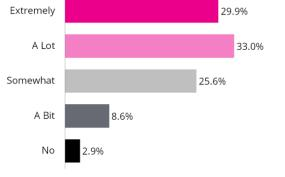
Changes

Burning Man Experience

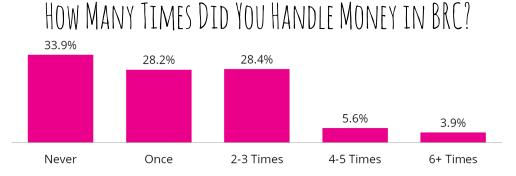
WHICH METAPHOR BEST DESCRIBES BRC FOR YOU THIS YEAR?

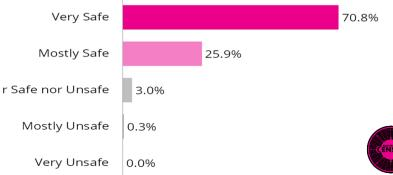


DO YOU CONSIDER THE BURNER COMMUNITY A FAMILY?



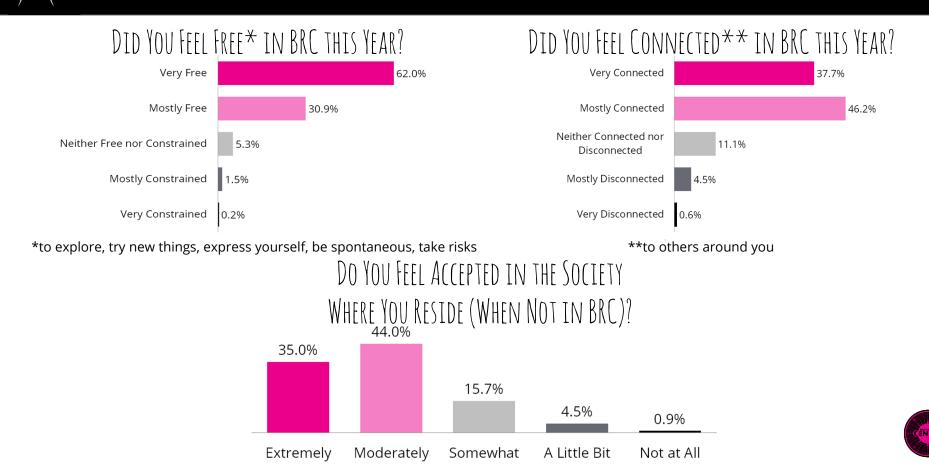
DID YOU FEEL SAFE IN BRC THIS YEAR?





Burning Man Experience

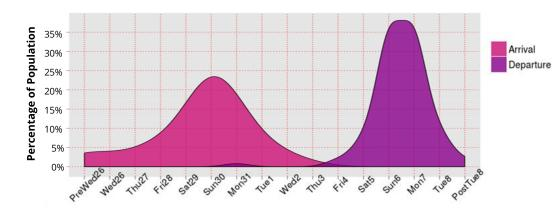
 $\hat{\nabla}$



Transportation

 $\hat{\nabla}$

ARRIVALS AND DEPARTURES

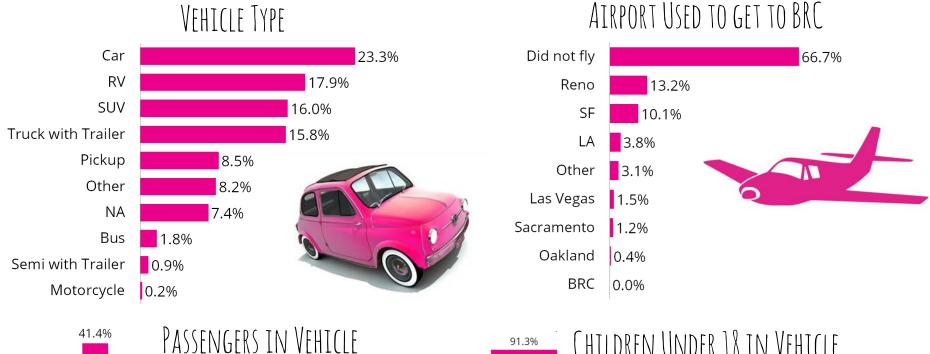




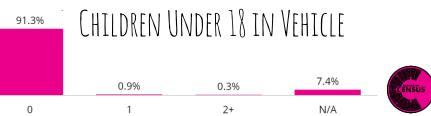


Transportation

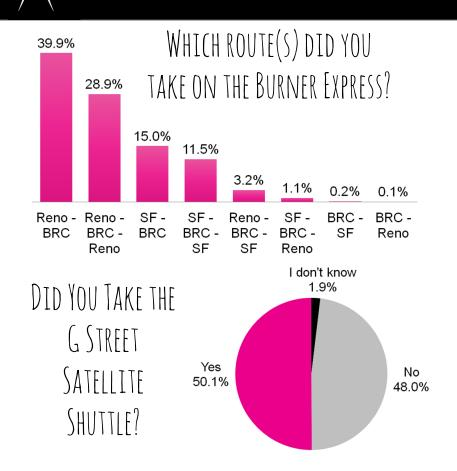
 $\hat{\nabla}$

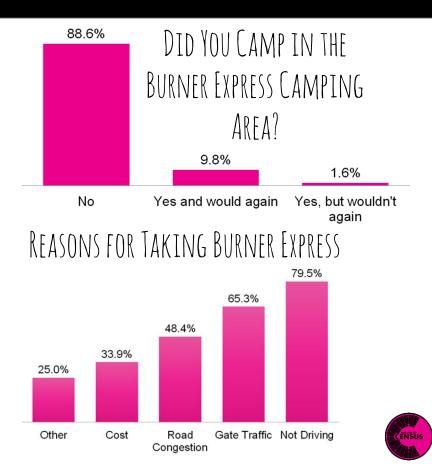






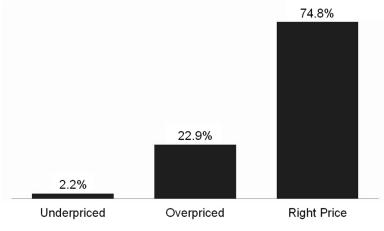
Burner Express Riders



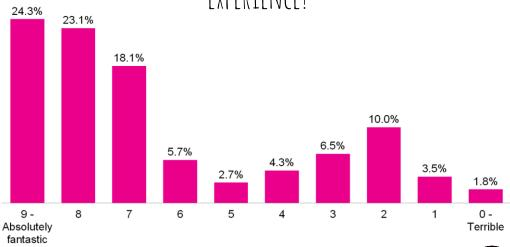


Burner Express Satisfaction

HOW WOULD YOU RATE THE PRICE OF A BURNER EXPRESS TICKET?



HOW WOULD YOU RATE YOUR OVERALL BURNER EXPRESS EXPERIENCE?

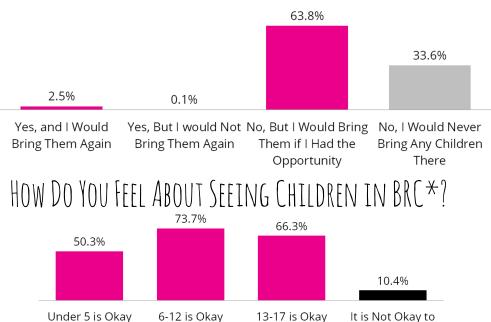




Minors in Black Rock City

Bring Minors

HAVE YOU BROUGHT CHILDREN UNDER 18 TO BRC?



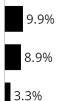
*Assuming parents have to assess each child individually before deciding whether or not to bring that child. Respondents selected all they felt applied.

DO YOU THINK CHILDREN ARE SAFE IN BRC? (RESPONDENTS SELECTED ALL THAT APPLIED)

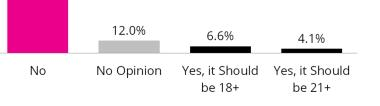
Yes, l Feel that Children are Safe

No, Due to Physical Dangers No, Due to Psychological Dangers

No, Due to Other Dangers 3.



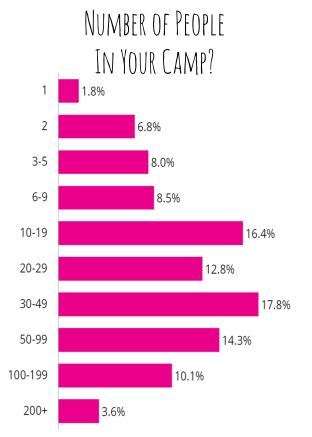
SHOULD BURNING MAN BAN CHILDREN FROM THE EVENT?



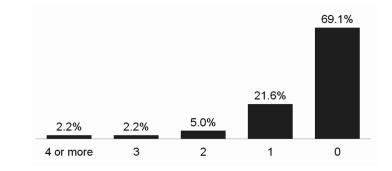


83.8%

People in Black Rock City



HOW MANY OF YOUR FAMILY MEMBERS WERE IN BRC THIS YEAR? (RESPONDENTS INCLUDED RELATIVES, SPOUSES, OFFSPRING AND IN-LAWS)

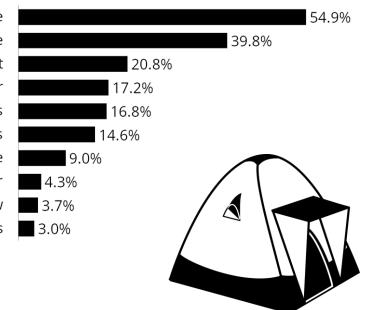


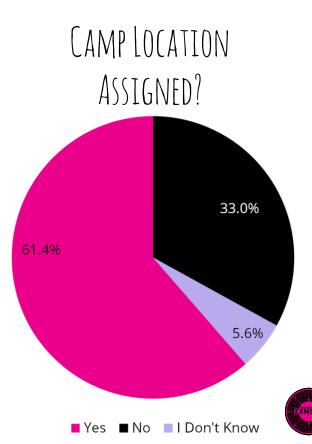


Camp Location Decisions

Key Factors for Selecting Camp Location (Respondents Selected Up to 3)

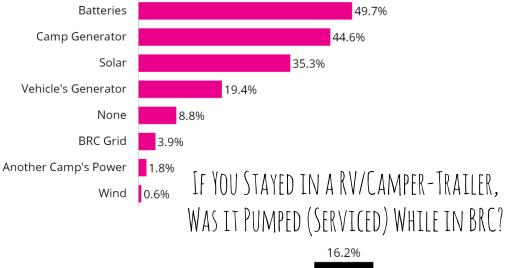
Space Available Friends' Choice Quiet Same as Last Year Nice Neighbors Nearby Attractions Favorable Playa Surface Different Than Last Year I Don't Know All-Night Party Access

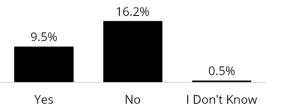


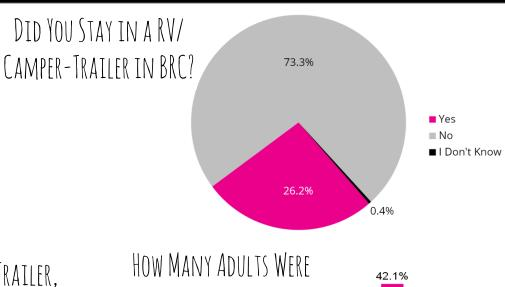


Power Source and RV/Camper Use

Power Source(s) Used On Playa (Respondents Selected All That Applied)



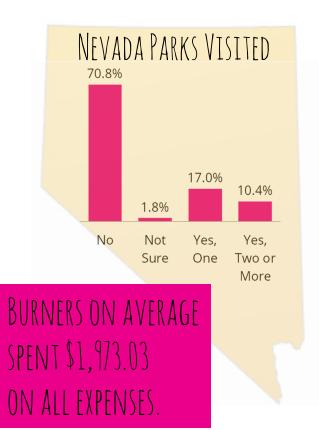


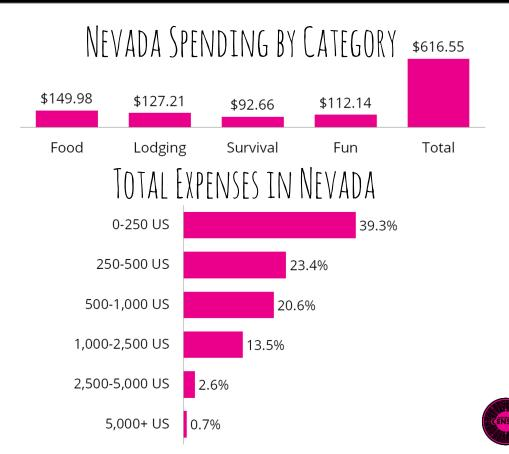




me)

Economic Impact on Nevada

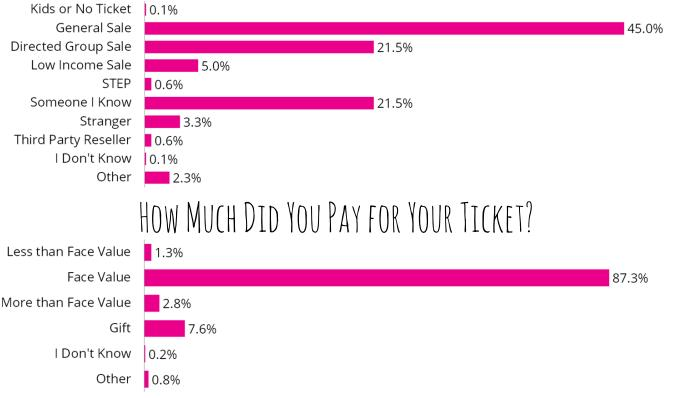




Ticket Sales



WHERE DID YOU GET YOUR TICKET?





Census Team Information



Contributions and Acknowledgements

Principal investigators and project coordinators: S. Megan Heller (Countess), Dana Lilienthal DeVaul (DV8), Dominic Beaulieu-Prévost (Hunter), and Kateri McRae (Variance)

Data analysis: Dominic Beaulieu-Prévost (Hunter), David Nelson-Gal (Scribble), Dana Lilienthal DeVaul (DV8)

Report coordination, graphics, layout & design: Rebecca Mason (B^2), Aaron Shev (Murse), Dana Lilienthal DeVaul (DV8), S. Megan Heller (Countess), David Nelson-Gal (Scribble), Melissa Weintraub, Bianca Ruffin, Vernon Andrews, Rachel McKay

The 2015 Census Lab: The project also involved more than 150 volunteers whose contributions were essential in many ways: research collaborators, volunteer coordinators, statisticians, camp builders, gate samplers, keypunchers, census lab hosts, graphic designers, and many more. These contributors will globally be referred to as "the Census Lab". We would also like to thank the Burning Man organization for the resources that they provided both on playa and off playa and for believing in the project.

Still Curious?

To contact the Census Lab, please write to <u>census@burningman.org</u>

You can also access the Census Lab's blog at http://journal.burningman.org/census

Citation: Heller, S.M., Beaulieu-Prévost, D., DeVaul, D.L., McRae, K., and the 2015 Census Lab. (2016). 2015 Black Rock City Census: Weighted results report. Black Rock City Census. Copyright © 2016 Heller et al.

This is an open-access report distributed under the terms of Creative Commons Attribution License, which permits unrestricted use, distribution, and reproduction in any medium, provided the original authors and source are credited.

